Informing Policy. Improving Health.



### Kansas Economic Policy Conference October 22, 2015

### Shawna Chapman, Ph.D., M.P.H., M.A. Senior Analyst Kansas Health Institute





## **Causal Chain of Health**

#### Why wasn't Julie in her first grade class today?

Mold

Julie had an asthma attack this morning.
Why? Black mold in her house irritates her asthma.
Why? Leaky plumbing and structural decay let water intrude into the house's walls.



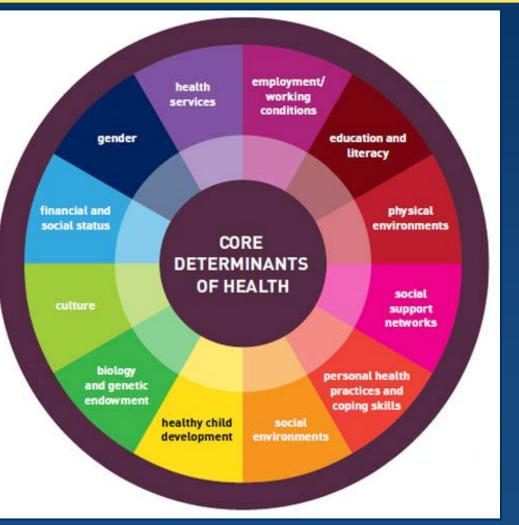
*Why?* Julie's family could not afford repairs. *Why?* Her father is unemployed.

*Why?* Because he was hurt at his construction job, has little formal education and cannot find another job.



## Social Determinants of Health

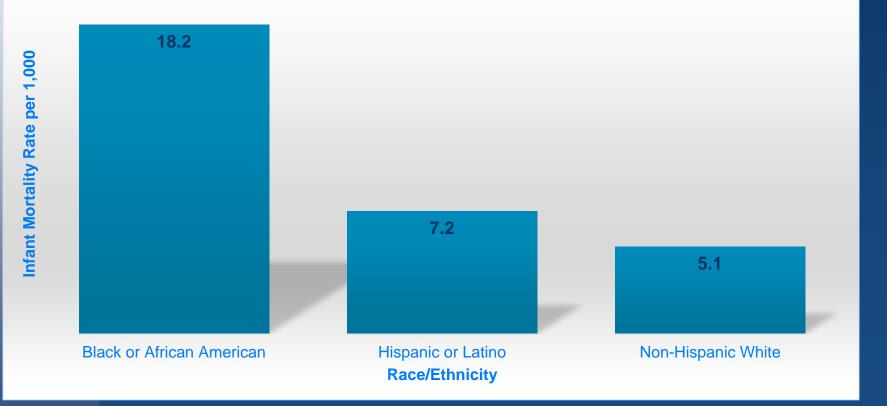
...the environmental conditions that affect health and quality of life





## Social Gradient in Health

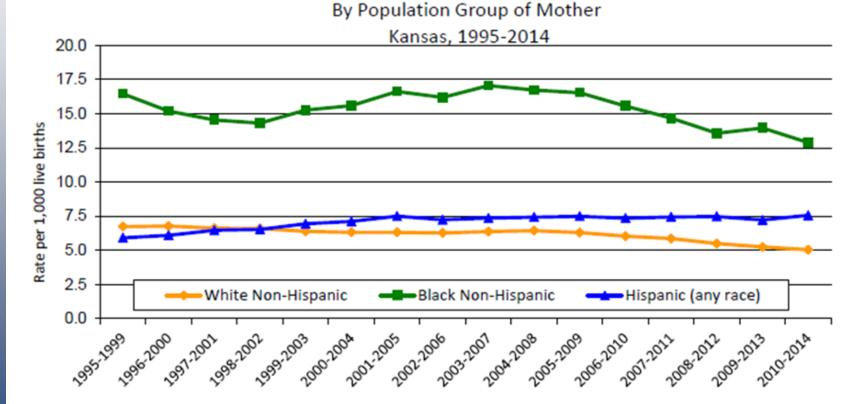
Kansas Infant Mortality Rate per 1,000 by Race (2013)





## Kansas Infant Mortality

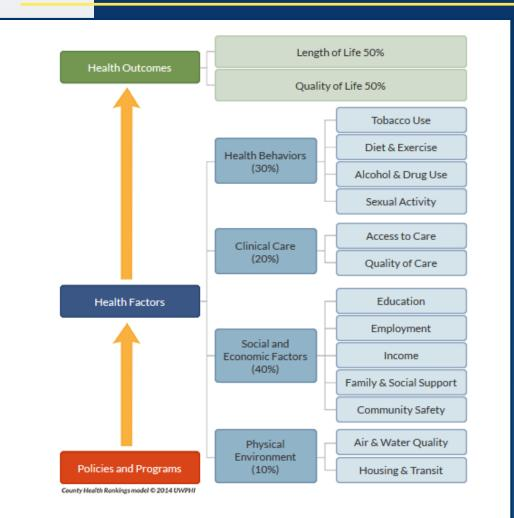
Figure B. Five Year Average Infant Mortality Rate



Source: Kansas Department of Health and Environment, Infant Mortality, Kansas 2014 Research Brief



## The County Health Rankings model of health



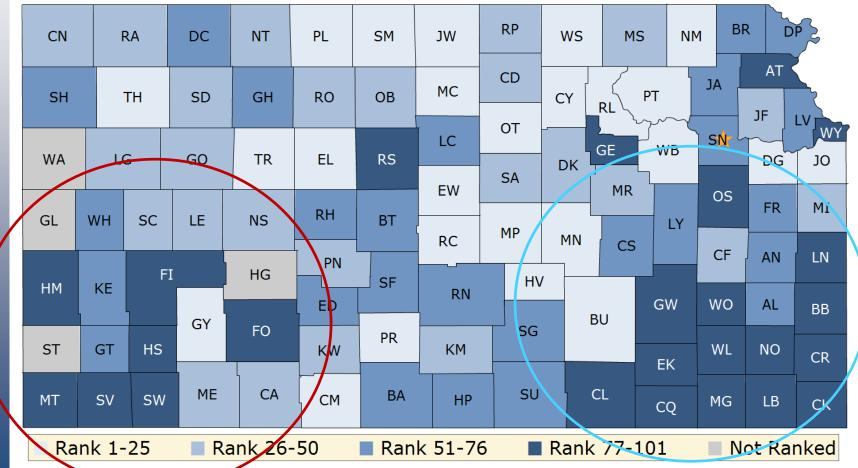
 Factors include health behaviors, access to and quality of care, socioeconomic indicators, and aspects of the physical environment.

 Outcomes include length and quality of life.



## **Kansas Health Factors**

#### 2015 Health Factors - Kansas

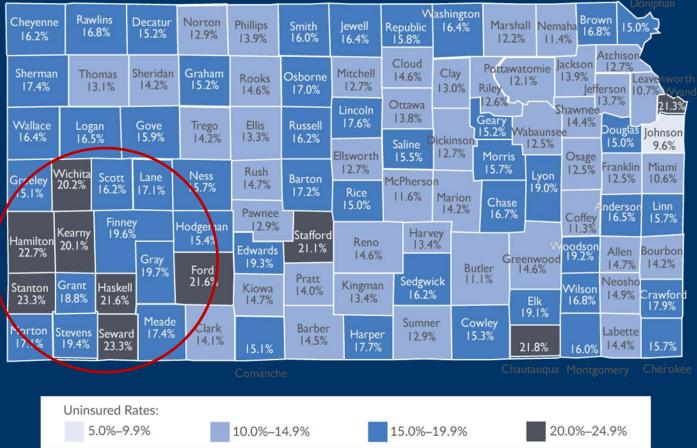


Source: 2015 County Health Rankings, www.countyhealthrankings.org



# How does health policy impact disparities?

Kansans, Age 0-64: Percent of Total Uninsured, by County, 2013



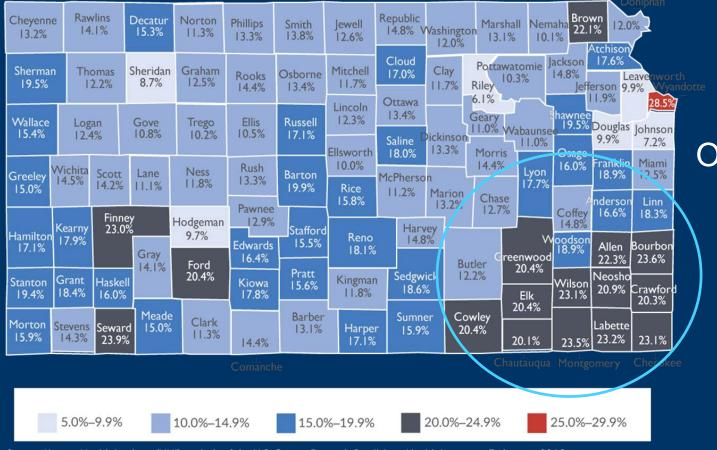
In Kansas, many areas with high socioeconomic need also have relatively high uninsured rates

Source: Kansas Health Institute (KHI) analysis of the U.S. Census Bureau's Small Area Health Insurance Estimates, 2013.



# How does health policy impact disparities?

#### Kansans, Age 0-64: Medicaid/CHIP Participation Rate by County, 2013

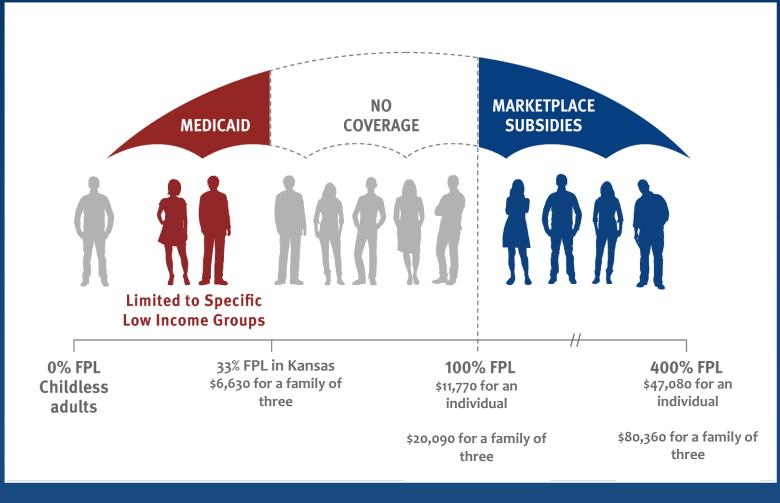


Or high rates of Medicaid Coverage already

Source: Kansas Health Institute (KHI) analysis of the U.S. Census Bureau's Small Area Health Insurance Estimates, 2013.



# How does health policy impact disparities?

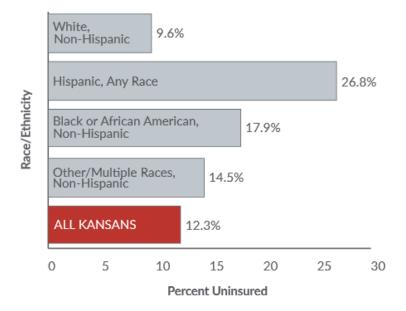


SOURCE: The Kaiser Commission on Medicaid and the Uninsured, Kaiser Family Foundation.

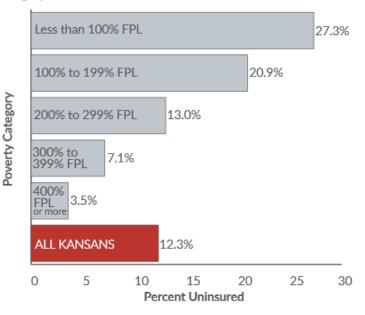


## **Disparities in the Medicaid Gap**

Figure 15. All Kansans: Likelihood of Being Uninsured by Race/Ethnicity, 2013




Source: KHI estimates are based on the 2013 Year American Community Survey Public Use Microdata Sample. Figure 13. All Kansans: Likelihood of Being Uninsured by Poverty Category, 2013



Source: KHI estimates are based on the 2013 Year American Community Survey Public Use Microdata Sample.



## Health Equality vs. Equity



"...Achieving health equity requires valuing everyone equally with focused and ongoing societal efforts to address avoidable inequalities, historical and contemporary injustices...." Healthy People 2020

Source: Community View Collaboration, http://www.communityview.ca/infographic\_SHR\_health\_equity\_2014.html



## Kansas Health Institute



Informing Policy. Improving Health. KHI.org